



Blue Mosaic Dungeon: Curves (2 square Hallways)

This is an EXPANSION set and requires the 2 square Hallways Basic Set for full use.

This exciting mapping product gives you 30 full color six-inch-square tiles for use with tabletop and miniature gaming along with 5 bonus tiles!

This product contains tiles with the Blue Mosaic Dungeon pattern.

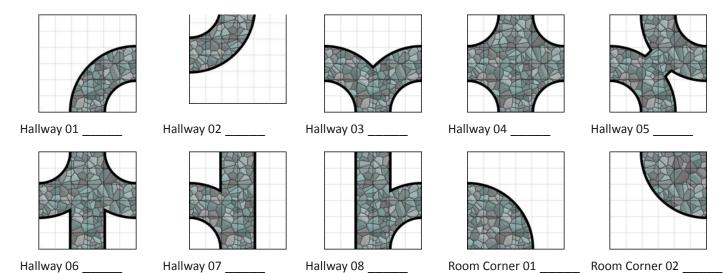
Visit our website at www.blackfalcongames.com for information on other useful resources, and follow us on Facebook for the latest product releases.


The content of this product is © 2012 Black Falcor Games LLC. No part of this product may be repreduced or retransmitted without the express with n permission of the copyright holder except in purpose of reviews. Permission to print this document is granted for personal use only.

Black Falcon Games would like to especially thank **Ed Bourelle** and **SkeletonKey Games**, without whom this product would not be possible.

Printing and Use Recommendations

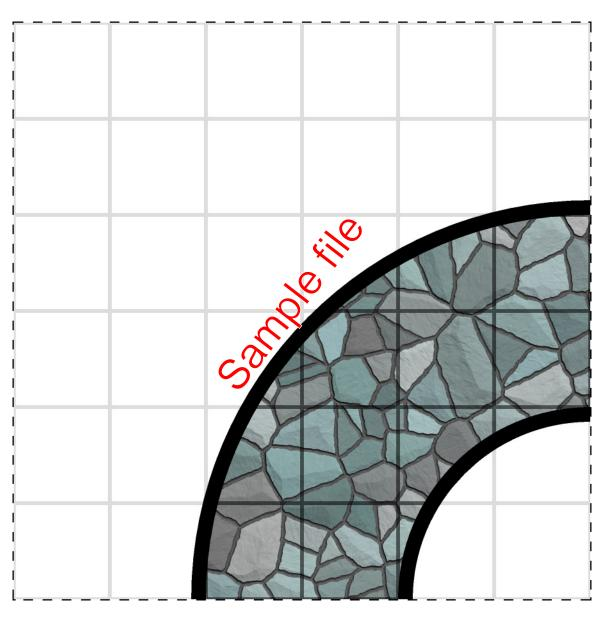
- 1. Turn off **Print to Fit Page** and set **Print Scaling** to *None*; otherwise the grid squares will be slightly below 1 inch.
- 2. Duplex print, which will automatically label each tile with the name of the set and tile number for later reference. The extra time you may spend duplexing is saye in sorting and organizing later.
- 3. Fint the thumbnail pages and write the number of each tile you have printed on the line next to the tile name. This will help you in planning and assembling more complex layouts in the future.
- 4. Laminate each tile before cutting it out. The added durability saves you money in reprinting costs and gives the extra benefit of allowing wet and dry erase markers to both write on and wipe off of your tiles.
- 5. To minimize tiles sliding around during play, assemble tiles atop a non-slip rug pad.







Blue Mosaic Dungeon: Curves (2 square Hallways)



Hallway 01

